

#### **CAMBRIDGE** UNIVERSITY PRESS

## Teaching a blended course with Eyes Open

Matthew Ellman

Experience





- Teen learners
- Defining blended learning
- Introducing the Cambridge LMS
- Teaching a blended course

#### Q&A

Teen learners





#### "...are trying to construct an identity"



#### Teen learners...



#### "...already know how to use digital technology to learn"

#### Teen learners...

"are easier to teach if you just focus on exercises – don't ask them for an opinion"



#### Needs of teen learners

- A safe space in which to work out an adult identity
- Support in developing digital literacy and using IT to learn
- Engagement with contemporary topics and the chance to think and talk about them critically



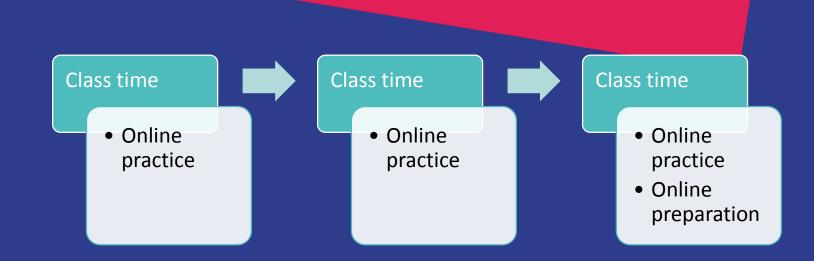


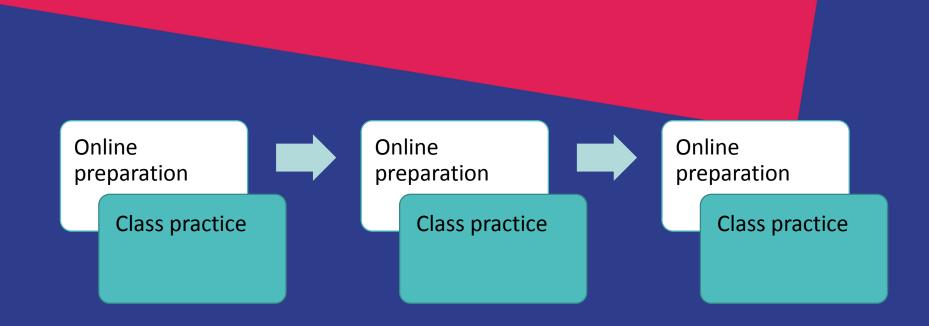


# What is blended learning?

"Blended learning refers to a language which
a face-to-face (F2F)
classroom component with an use of

(Sharma & Barrett, 2007)





Blended learning benefits

Flexibility Students can learn at their own pace **Class time used more** effectively **Teacher time used more** effectively! **Caters to different** learning preferences **Develops autonomy and** digital literacy



## The #1 rule of blended learning

Make sure that there is a connection between what students do in class and what they do online.





#### Eyes Open

# Eyes Open



#### The CLMS includes:

- Online practice activities
- Online gradebook
- Student portfolio and class communication tools
- Extra teaching resources
- Teacher training and support on demand



Å



Help

🚱 English 🔻

Open   Register	Welcome to the Camb Learning Management System
Password:	
Log in	
Forgot your username or password?	and an
🔞 Buy Materials	
Buy Materials     ? Help	
Service Announcements	
No announcements found.	

e

THINK ADDING THINKI ADDING

CUL

## What is the CLMS?

- An online platform for teachers and learners
- Two sites: primary and adult
- Users need an internet connection to log on
- Free for users of Cambridge University Press courses

#### **Registration**

Secondary and adult:

www.cambridgelms.org/main

• Primary:

www.cambridgelms.org/primary



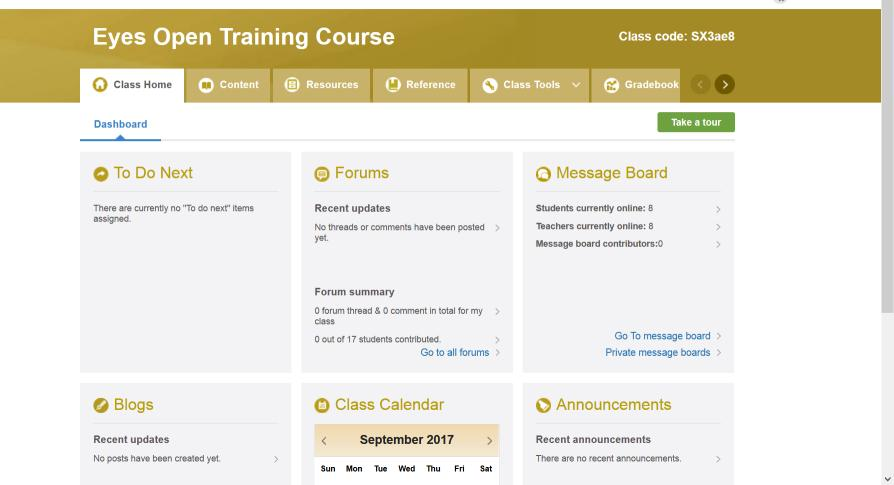
🐼 My Teaching 🛛 🗋 My Learning 👘 Reports 💭 Notifications 😰

👿 Buy Materials

4

English 🗸

 $\wedge$ 



Help

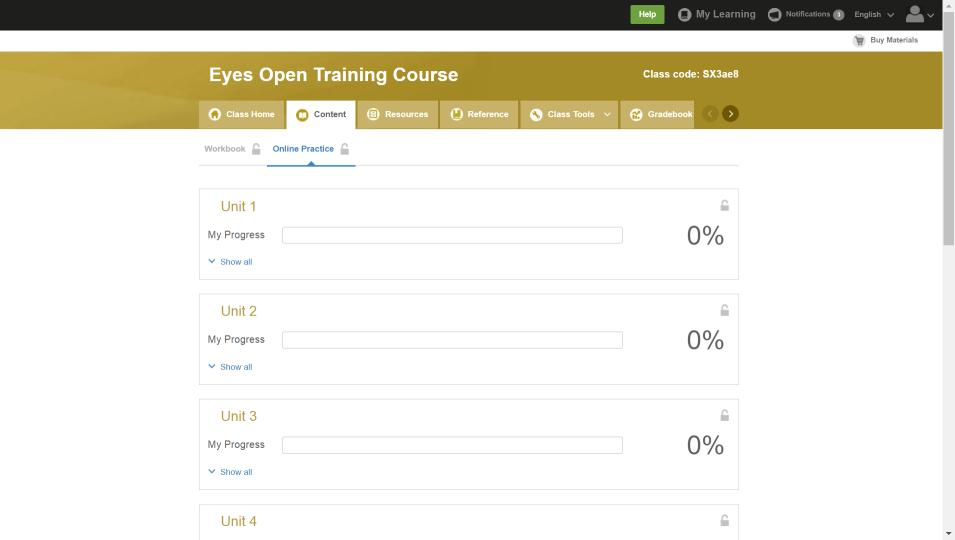
🗑 Buy Materials

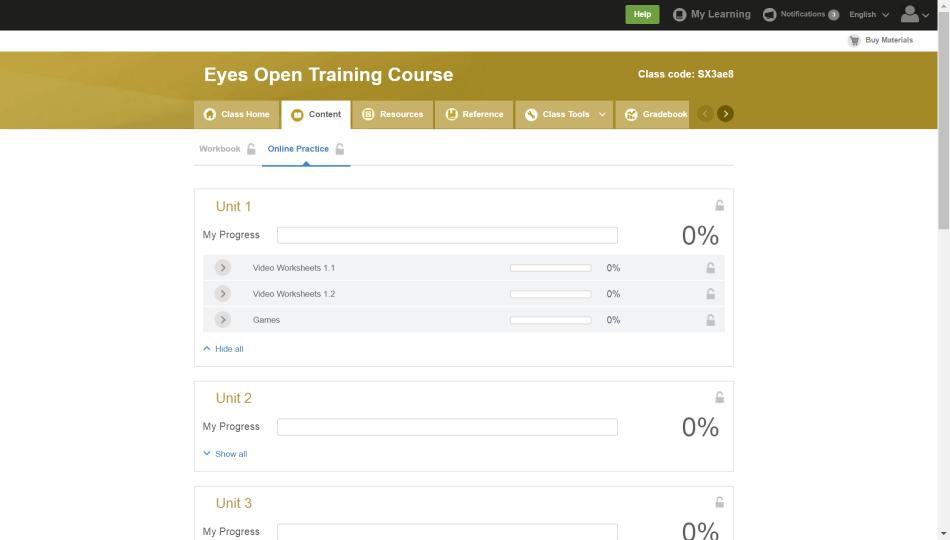
•

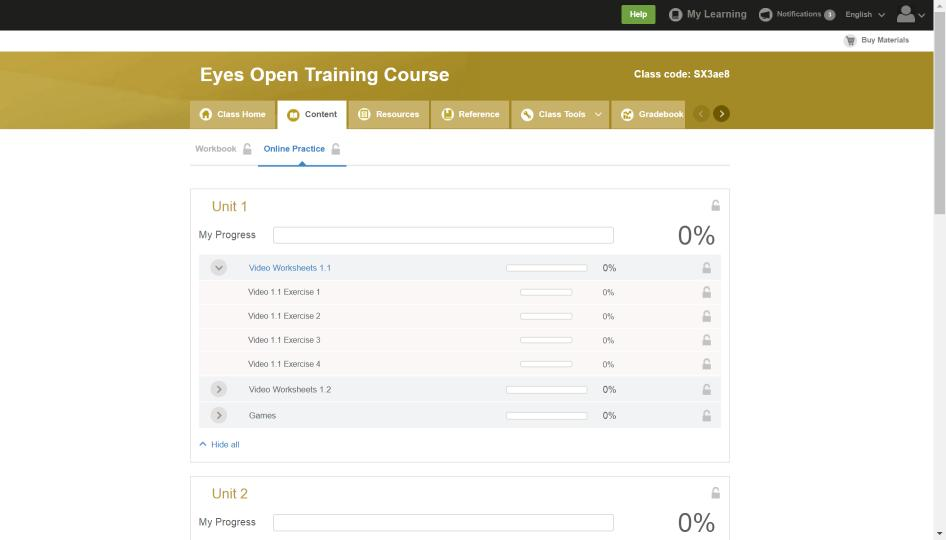
Eyes Open Trainin	ng Course			Class code	: SX3ae8
🔂 Class Home 🔳 Content	Resources     Reference	🔨 Clas	ss Tools 🗸 🗸	😭 Gradebook	
Dashboard					
To Do Next	Forums		O Mess	sage Board	
There are currently no "To do next" items assigned.	Recent updates No forums have been posted yet.	>	Teachers cur	rrently online: 8 rrently online: 8 ard contributors:0	> > >
	Forum summary My forum threads: 0 My comments: You have commented o	> on 0 >			
	forum My class: 0 forum thread & 0 comment my class Go to all for			Go To message	board >
Ø Blogs	Class Calendar		S Anno	ouncements	
Recent updates	< September 2017	>	Recent ann	nouncements	

#### **Class home**

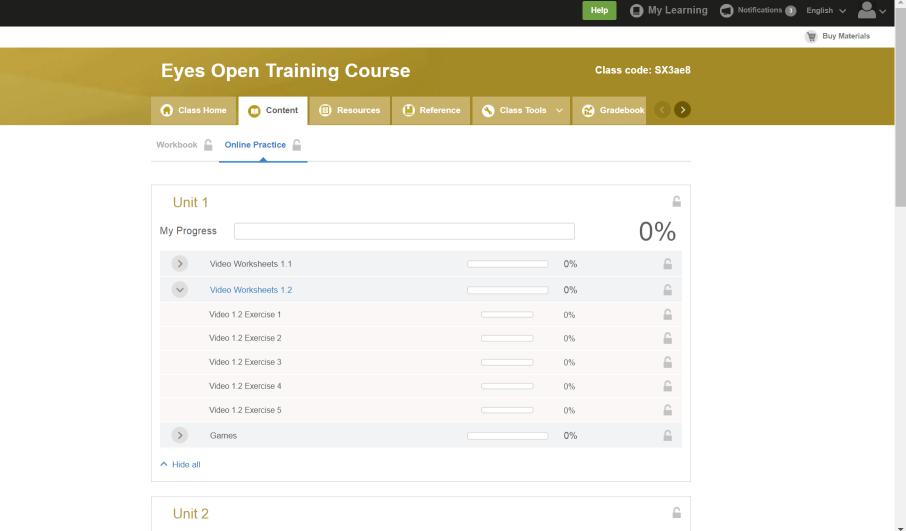
- Students see which activities they need to do next
- Teachers can control which activities students can do
- New posts on the forums or blogs are listed
- The calendar helps students to see upcoming deadlines
- Announcements help teachers to communicate with the class





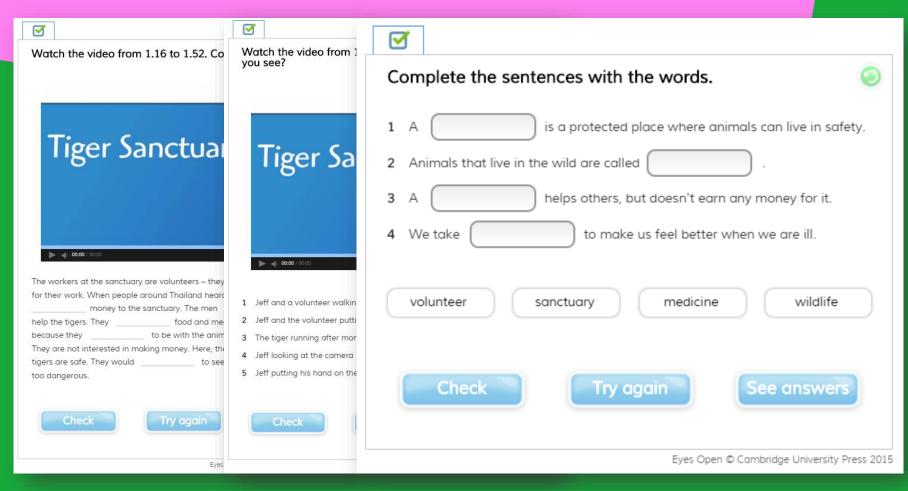


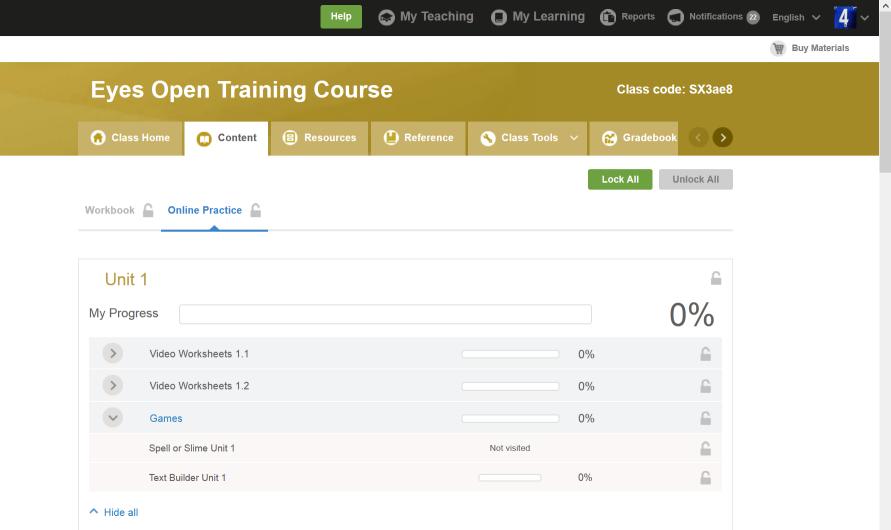
Com	<b>W</b> at ans	Image: Work Put the s       Unit 1 Video 1.1         Watch Put the s       Is there a mall near you? What can you do there?         Write about it.       Write about it.
Hiever		Type your answers in the box below. Click on 'Submit' to submit your answers.         Student post:         B / U Asc = = = = = :: :: :: :: :: :: :: :: :: ::
can ( a resta There c and evi	1 D	Path:
Would	2 It' 3 Yo 4 Th 5 Th	Please add text into the Student post.  Attach file:  Choose file No file chosen Upload
		Maximum file size: 5 MB Allowed extensions: txt doc docx ppt pptx xls xlsx jpg jpeg gif png bmp pdf ogg oga ogv mp3 aac wav mp4 m4v mov Add another item Submit Save as draft Cancel



- - /

Find the wild anima order.	ls. Write the letters in the co	Watch the video up to 1.16. Choose the correct
1 bta		Tiger Sanctuary
<b>2</b> nskae		6
3 low		
4 penathel		Eyes Open 2
5 rede		
Check	Try again See	<ol> <li>We can see some wild animals in V.</li> <li>The tiger V an endangered animal.</li> <li>Jeff Corwin V at the sanctuary.</li> <li> V live at the sanctuary.</li> <li> V take care of the tigers.</li> </ol>
		Check Try again See answers
	Eyes Open © Cambric	Eyes Open © Cambridge University Press 201





Round: 1 of 10 Level: Medium Score: 0 Time: 00:40	Complete the text from the Workbook.
Extreme adjectives	f5
QWERTYUIO ASDFGHJK ZXCVBNM	Incorrect guesses: Type a word here to guess: Enter Finish Try again See answers

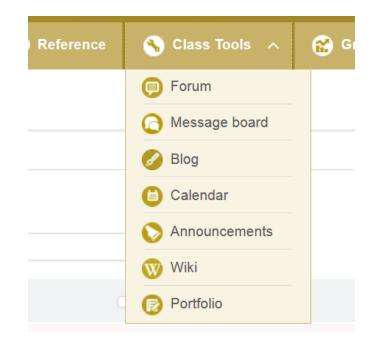
#### <u>Content</u>

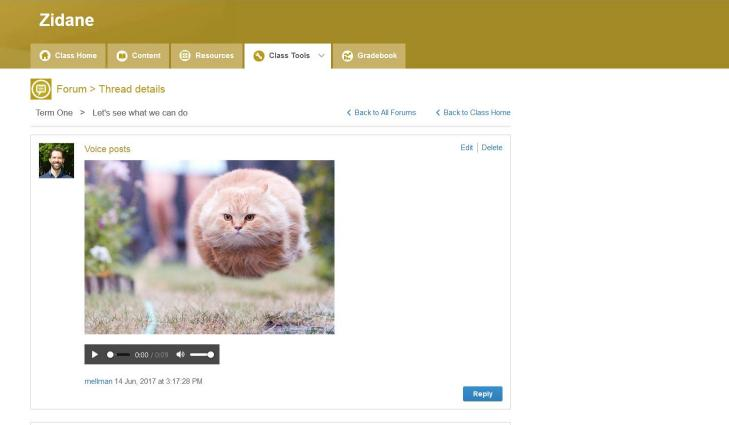
- Practises all skills except speaking
- Students get two attempts
- Spelling and punctuation matter
- No time limit students work at their own pace
- Students can skip exercises to come back to

#### **Class tools**

#### Forum

#### Portfolio







^

#### Gradebook

- Shows individual scores and class overall
- Can you see the results for each exercise or just whole units?
- Can you give feedback?

Student Name	Username	Score	Progress	Time in course	Last Accessed
Student One	demostudent1	90 %	8 %	01:54:56	19 Aug, 2017 14:49
Student Two	demostudent2	94 %	10 %	01:22:55	19 Aug, 2017 14:13
Student Three	demostudent3	92 %	4 %	00:25:57	21 Aug, 2017 14:36
Student Four	demostudent4	0 %	0 %	00:01:43	21 Aug, 2017 14:36
Student Five	demostudent5	74 %	8 %	01:05:53	21 Aug, 2017 13:11
Student Six	demostudent6	90 %	8 %	01:07:29	20 Aug, 2017 15:24
Student Seven	demostudent7		0 %	00:00:00	-
Student Eight	demostudent8	76 %	8 %	00:50:33	21 Aug, 2017 11:43
Student Nine	demostudent9	69 %	8 %	01:04:17	21 Aug, 2017 12:25
Student Ten	demostudent10	96 %	6 %	00:22:17	20 Aug, 2017 15:41

## Adapting your teaching

Connecting the classroom and the CLMS

- Ask students what they have learned
- Use CLMS contributions in class
- Praise students who have worked hard online

Talk to students who are not working well online

#### **Teaching challenges**

Creating a link between classwork and homework

Building a community

Managing learning

#### Teaching challenges

#### Creating a link

- Begin tasks in class
- Use online posts in lessons
- Give feedback in lessons

Building an online community

- Getting to know you activities
- Induction to the CLMS
- 'Fun forum'

Managing the class

- Give instructions in class
- Set rules
- Provide examples



#### Summary

- Blended learning
  needs teachers to work
  across the classroom
  and digital spaces
- But the principles are the same: Good teaching is good teaching!

## Thank you!

Email mellman@cambridge.org Twitter @matthewellman